
TELESCOPIC HANDLER ATTACHMENT GUIDE





TELESCOPIC HANDLER ATTACHMENT GUIDE

DYNACARRIER® & DYNATTACH®



TELESCOPIC HANDLER ATTACHMENT GUID

TABLE OF CONTENTS



DYNATTACH®

- STANDARD ON ALL RS MODELS AND TH MODELS (EXCLUDING TH5-19)
- OPTIONAL ON ALL DL MODELS
- AUTOMATIC LATCHING SYSTEM NO PINS TO LOOSE ON SITE
- NARROW DESIGN TO INCREASE OPERATOR VISION TO ATTACHMENT
- BEST FOR LIFT AND PLACE USE



DYNACARRIER®

- OPTIONAL ON DL MODELS AND TH MODELS (EXCLUDING TH5-19)
- A TOOL CARRIER TYPE ATTACHMENT SYSTEM
- WIDER DESIGN TO PROVIDE MORE SUPPORT FOR WIDER ATTACHMENTS
- MANUAL OR HYDRAULIC LOCKING SYSTEM AVAILABLE - NO PINS TO LOOSE ON THE SITE
- BEST FOR WIDER ATTACHMENT USE OR TOOL CARRIER USE



SKID STEER ATTACH

• STANDARD ON TH5-19, GCT 3-14 AND GCT 3-14+









STANDARD SHAFT FORK CARRIAGES

ROTATING SHAFT FORK CARRIAGES

NOTE: REQUIRES AUXILARY

HYDRAULIC BOOM LINES



TECHNICAL INFORMATION

- STANDARD SHAFT FORK CARRIAGES WITH 2.0" OR 2.5" DIAMETER SHAFTS
- SHAFT-MOUNTED IN FRAME SLOTS ALLOW FOR UP TO 3" OF VERTICAL SHAFT ADJUSTMENT FOR PLACING LOADS ON UNEVEN SURFACES
- BACKREST IS 36" TALL
- CENTER VERTICAL SUPPORT IS 1.5" WIDE, SO SMALLEST POSSIBLE DISTANCE BETWEEN FORKS IS 1.5"





COMPATIBILITY

DYNATTACH®

PART NUMBER	820347	820348	805375	805501	804978	804979	820261	807359	807361	820351
DESCRIPTION	48" wide	66" wide	48" wide	66" wide	48" wide	66" wide	72" wide	48" wide	66" wide	72" wide
SHAFT SIZE	2"	2"	2*	2"	2"	2"	2"	2.5"	2.5"	2.5"
MODELS										
RSS-19	X	x								
RS6-34			х	X						
RS6-42					x	x	х			
TH6-42					x	x	X			
RS8-42					x	×	x			
TH8-42					х	х	х			
RS8-44					x	x	x			
RS9-50					х	х				
RS10-44					x	×	x			
RS10-55					х	х	х			
TH10-55					x	x	x			
RS12-42								х	х	Х
TH12-42								x	×	X
TH12-55								х	×	X
DL-7					x	×	x			
DL-9					х	х	х			
DL11-44								х	×	х
DL11-55								х	х	х
DL12-40								х	×	х
DL12-55								X	×	X

DYNACARRIER®

UTNAGARKI	EK					
PART NUMBER	806062	806417	820262	807358	807360	820362
DESCRIPTION	48" wide	66" wide	72" wide	48" wide	66" wide	72" wide
SHAFT SIZE	2"	2"	2"	2.5"	2.5*	2.5"
MODELS						
DL-7	x	x	x			
DL-9	X	X	X			
DL11-44				×	×	X
DL11-55				×	×	X
DL12-40				×	×	X
DL12-55				×	×	X
TH10-55				×	×	X
TH12-42				×	×	X

TECHNICAL INFORMATION

- ROTATING SHAFT FORK CARRIAGES WITH 2.0" OR 2.5" DIAMETER SHAFTS
- SHAFT-MOUNTED IN FRAME SLOTS ALLOW FOR UP TO 3" OF VERTICAL SHAFT ADJUSTMENT FOR PLACING LOADS ON UNEVEN SURFACES
- BACKREST IS 36" TALL
- HYDRAULIC POWERED CYLINDER ROTATES LOAD 10 DEGREES TO LEFT OR RIGHT
- THIS CYLINDER IS MOUNTED ON THE RIGHT SIDE OF THE FRAME TO MAXIMIZE OPERATOR VISIBILITY TO THE FORKS
- DUE TO CENTER PIVOT FOR CARRIAGE ROTATION, MINIMUM FORK DISTANCE IS 4" BETWEEN FORKS





COMPATIBILITY

DYNATTACH®

PART NUMBER	820355	820356	805502	805503	804614	804616	820123	820124
DESCRIPTION	48" wide	66" wide						
SHAFT SIZE	2*	2"	2"	2"	2"	2"	2.5*	2.5°
MODELS								
RSS-19	х	х						
RS6-34			х	х				
RS6-42					x	×		
TH6-42					x	×		
RS8-42					x	×		
TH8-42					X	×		
RS8-44					x	×		
RS9-50					X	×		
RS10-44					x	×		
RS10-55					X	×		
TH10-55					x	×		
RS12-42							X	X
TH12-42							x	X
DL-7					х	X		
DL-9					x	×		
DL11-44							X	X
DL11-55							×	X
DL12-40							X	X
DL12-55							X	X
TH12-55							X	×

PART NUMBER	807262	807263	820125	820126
DESCRIPTION	48" wide	66" wide	48" wide	66" wide
SHAFT SIZE	2"	2*	2.5"	2.5"
MODELS				
RS12-42			×	х
TH12-42			×	X
DL-7	X	×		
DL-9	X	х		
DL11-44			×	X
DL11-55			×	х
DL12-40			×	X
DL12-55			×	X
TH10-55			×	X
TH12-55			×	×





TELESCOPIC HANDLER ATTACHMENT GUIDE SIDE SHIFT CARRIAGES





- SIDE-SHIFTING SHAFT TYPE FORK CARRIAGE WITH 2.0" DIAMETER SHAFT
- SHAFT-MOUNTED IN FRAME SLOTS ALLOW FOR UP TO 3" OF VERTICAL SHAFT ADJUSTMENT FOR PLACING LOADS ON UNEVEN SURFACES
- HYDRAULIC POWERED CYLINDER MOVES FORK CARRIAGE UP TO 4.0" LEFT OR RIGHT
- CYLINDER IS MOU NTED ON RIGHT FRAME TO MAXIMIZE OPERATOR VISIBILITY TO FORKS
- BACKREST IS 36" TALL
- CENTER VERTICAL SUPPORT IS .75" WIDE, SO SMALLEST POSSIBLE DISTANCE BETWEEN FORKS IS .75"





COMPATIBILITY

DYNATTACH®

PART NUMBER	50860090
DESCRIPTION	48" wide
SHAFT SIZE	2"
MODELS	
RS5-19	х
RS6-34	x



ELESCOPIC HANDLER ATTACHMENT GUIDE

FORK SHIFT CARRIAGES

= = TECHNICAL INFORMATION

NOTE: REQUIRES AUXILARY HYDRAULIC BOOM LINES

- SINGLE FORK POSITIONING SHAFT FORK CARRIAGES WITH 2.0" DIAMETER SHAFTS
- HYDRAULIC POWERED CYLINDER MOVES LEFT FORK TO ALLOW CORRECT FORK SPACING FOR MULTIPLE PALLET SIZES. OPERATOR ALIGNS RIGHT FORK WITH PALLET AND THEN USES THE HYDRAULIC AUXILIARY FUNCTION TO MOVE THE LEFT FORK INTO CORRECT POSITION.
- BACKREST IS 44" TALL
- LEFT FORK MOVEMENT IS UP TO 16.75" ON 50" WIDE AND 26.25" ON 72" WIDE





COMPATIBILITY

DYNATTACH®

50841776	50841775	50860225
50" wide	50" wide	72" wide
2"	2"	2.5"
x		
х		
	х	
	х	
	х	
	х	
	х	
	х	
	х	
	Х	
		х
		х
	х	
	Х	
		х
		х
		х
	2* X	S0" wide S0" wide 2" 2"

DYNACARRIER®

D 110/10/111111211	
PART NUMBER	820524
DESCRIPTION	48" wide
SHAFT SIZE	2"
MODELS	
DL-7	x
DL-9	x





TELESCOPIC HANDLER ATTACHMENT GUIDE SWING CARRIAGES





- SHAFT FORK CARRIAGES WITH 2.0" DIAMETER SHAFTS
- HYDRAULIC POWERED CYLINDER CONTROLS PIVOT OF FORK CARRIAGE TO LEFT OR RIGHT ALLOWS OPERATORS TO SWING THE LOADS OFF CENTER FOR PLACEMENT IN OPEN WINDOWS OR TO THE SIDE OF THE MACHINE.
- ANGLE OF PIVOT/SWING IS CONTROLLED WITH HYDRAULIC AUXILIARY BOOM FUNCTION
- 90 DEGREE TOTAL IS 45 DEGREES LEFT/RIGHT OF CENTER
- 180 DEGREE TOTAL IS 90 DEGREES LEFT/RIGHT OF CENTER
- BACKREST IS 45" TALL
- PN 807105 IS 66" WIDE, PN 50860041 IS 66" WIDE



COMPATIBILITY

DYNATTACH®

PART NUMBER	807105	50860041	
DESCRIPTION	90 degree	180 degree	
SHAFT SIZE	2"	2"	
MODELS			
RS6-42	х	Х	
TH6-42	X	Х	
RS8-42	х	X	
TH8-42	х	Х	
RS8-44	х	X	
RS10-55	x		
TH10-55	Х		
RS12-42	х	X	
TH12-42	х	X	
DL-7	x	×	
DL-9	Х	X	
DL11-44	х	X	
DL11-55	х		
DL12-40	х	Х	
DL12-55	х		
TH12-55	x		





TELESCOPIC HANDLER ATTACHMENT GUIDE **LOG AND PIPE GRAPPLE**

= TECHNICAL INFORMATION

NOTE: REQUIRES AUXILARY HYDRAULIC BOOM LINES

- SHAFT FORK CARRIAGES WITH SINGLE, COUNTER MOUNTED, HYDRAULIC OPERATED HOLD DOWN
- DESIGNED FOR USE WITH LONG, LARGE DIAMETER OBJECTS. HYDRAULIC POWERED CENTER HOLD DOWN IS USED TO HOLD OBJECTS ON FORKS.
- BACKREST IS 32" TALL AND GRAPPLE PIN HEIGHT IS 33"
- INCLUDES 60" X 5" X 2" PALLET FORKS RATED AT 10,000 LBS.
- MAXIMUM OPEN IS 57" FROM TOP OF FORK TO TIP OF GRAPPLE.
- MINIMUM CLOSE IS 7.6" FROM GRAPPLE TO BACKREST WITH GRAPPLE TIPS BELOW FORKS.





COMPATIBILITY

DYNATTACH®

711711 171011	
PART NUMBER	806434
DESCRIPTION	78" wide
SHAFT SIZE	2"
MODELS	
RS6-42	х
TH6-42	х
RS8-42	х
TH8-42	х
RS8-44	х
RS10-44	х
RS10-55	х
TH10-55	х
RS12-42	х
TH12-42	х
DL-7	х
DL-9	х
DL11-44	х
DL11-55	х
DL12-40	х
DL12-55	х
TH12-55	х

DVNACADDIED

DYNACARRIER				
PART NUMBER	806073			
DESCRIPTION	78" wide			
SHAFT SIZE	2"			
MODELS				
DL-7	X			
DL-9	х			
DL11-44	x			
DL11-55	X			
DL12-40	X			
DL12-55	X			
TH10-55	x			
TH12-55	X			





BUCKETS-LIGHT MATERIAL

BUCKETS-SCRAP

NOTE: REQUIRES AUXILARY HYDRAULIC BOOM LINES



TECHNICAL INFORMATION

- WELDED CUTTING EDGE FOR 820313, 808141, 808142
- BOLT-ON CUTTING EDGE FOR 806067 IS L69167 AND FOR 820005 IS 100341







COMPATIBILITY

$\textbf{DYNATTACH}^{\circ}$

PART NUMBER	820313	808141	808142
DESCRIPTION	1.0 yd3	1.3 yd³	1.3 yd ³
SHAFT SIZE	71" wide	96" wide	96" wide
MODELS			
RS5-19	×		
RS6-34		х	
RS6-42			Х
TH6-42			Х
RS8-42			х
TH8-42			Х
RS8-44			х
RS10-44			Х
RS10-55			х
TH10-55			Х
RS12-42			х
TH12-42			Х
DL-7			х
DL-9			Х
DL11-44			х
DL11-55			Х
DL12-40			х
DL12-55			х
TH12-55			х

DYNACARRIER®

PART NUMBER	806067	820005
DESCRIPTION	1.3 yd ³	2.0 yd3
SHAFT SIZE	96" wide	100" wide
MODELS		
DL-7	x	х
DL-9	x	Х
DL11-44	х	Х
DL11-55	х	
DL12-40	x	Х
DL12-55	х	
TH10-55	х	
TH12-55	х	

TECHNICAL INFORMATION

- BUCKET IS 45" DEEP AND 67" TALL
- BOLT-ON REVERSIBLE CUTTING EDGE PN 820493
- MAXIMUM CAPACITY 1.75 CUBIC YARD
- HYDRAULIC OPERATED GRAPPLE





COMPATIBILITY

DYNACARRIER®

PART NUMBER	820279
DESCRIPTION	96" wide
MODELS	
DL-7	х
DL-9	х
DL11-44	X
DL12-40	х
TH12-42	x





TRUSS BOOMS

TRUSS BOOMS WITH WINCH



TECHNICAL INFORMATION

- DESIGNED FOR USE WITH SUSPENDED LOADS
- QUICK ATTACH MOUNTED WITH EXTENDED HORIZONTAL REACH TO AID IN LOAD PLACEMENT
- A PINTLE HOOK AT THE END OF THE ATTACHMENT PROVIDES A POSITIVE RETENTION METHOD FOR CHAINS OR STRAPS TO THE SUSPENDED LOAD. A PINTLE HOOK IS FORGED STEEL WITH A 1.88" INNER EYE AND INCLUDES A CHAINED LOCKING COTTER PIN.
- MAXIMUM CAPACITY FOR THE ATTACHMENT IS LISTED; HOWEVER, THE MACHINE LOAD CHART SHOULD BE USED TO DETERMINE THE CORRECT CAPACITY FOR THE ATTACHMENT BASED ON THE POSITION OF THE BOOM AND MACHINE.
- REFER TO THE OPERATOR'S MANUAL FOR FURTHER INFORMATION ON OPERATING THE TELESCOPIC HANDLER WITH SUSPENDED LOADS.





COMPATIBILITY

DYNATTACH®

PART NUMBER	820312	805505	804604	804536
DESCRIPTION	5' Truss	8' Truss	12' Truss	15' Truss
MAX. CAPACITY	2,000 lbs.	2,000 lbs.	2,000 lbs.	2,000 lbs
MODELS				
RS5-19	x			
RS6-34		х		
RS6-42			x	
TH6-42			x	
RS8-42				х
TH8-42				Х
RS8-44				Х
RS10-44				Х
RS10-55				х
TH10-55				Х
RS12-42				х
TH12-42				Х
DL-7			х	х
DL-9			х	Х
DL11-44			х	х
DL11-55			х	х
DL12-40			x	х
DL12-55			х	Х
TH12-55			х	x

DYNACARRIER®

PART NUMBER	806316	807393
DESCRIPTION	12' Truss	15' Truss
MAX. CAPACITY	2,000 lbs.	2,000 lbs.
MODELS		
DL-7	х	х
DL-9	х	Х
DL11-44	х	x
DL11-55	х	X
DL12-40	х	х
DL12-55	х	Х
TH10-55	х	Х
TH12-55	х	X

TECHNICAL INFORMATION

- QUICK ATTACH MOUNTED WITH EXTENDED HORIZONTAL REACH TO AID IN LOAD PLACEMENT OF SUSPENDED LOADS
- A PINTLE HOOK AT THE END OF THE ATTACHMENT PROVIDES A POSITIVE RETENTION METHOD FOR CHAINS OR STRAPS TO THE SUSPENDED LOAD. A PINTLE HOOK IS FORGED STEEL WITH A 1.88" INNER EYE AND INCLUDES A CHAINED, LOCKING COTTER PIN.
- HYDRAULIC POWERED WINCH WITH 3/8" DIAMETER, 6 X 37 RIGHT REGULAR LAY IMPROVED PLOW STEEL CABLE. MAXIMUM LINE SPEED IS APPROXIMATELY 30 FT./MIN. THE WINCH INCLUDES A SPRING-APPLIED, HYDRAULIC RELEASE BRAKE.
- MAXIMUM CAPACITY FOR THE ATTACHMENT IS LISTED; HOWEVER, THE MACHINE LOAD CHART SHOULD BE USED TO DETERMINE THE CORRECT CAPACITY FOR THE ATTACHMENT BASED ON THE POSITION OF THE BOOM AND MACHINE.
- REFER TO THE OPERATOR'S MANUAL FOR FURTHER INFORMATION ON OPERATING THE TELESCOPIC HANDLER WITH SUSPENDED LOADS.





COMPATIBILITY

DYNATTACH®

PART NUMBER	805504	804605	807572	807574
DESCRIPTION	5' Truss	5' Truss	12' Truss	15' Truss
CABLE LENGTH	60 feet	60 feet	100 feet	100 feet
MAX. CAPACITY	3,000 lbs.	3,000 lbs.	2,000 lbs.	2,000 lbs
MODELS				
RS6-34	×			
RS6-42		X	X	
TH6-42		x	X	
RS8-42		x		Х
TH8-42		x		х
RS8-44		x		Х
RS10-44		x		Х
RS10-55		x		Х
TH10-55		x		х
RS12-42		x		Х
TH12-42		х		Х
DL-7		X	X	Х
DL-9		x	X	Х
DL11-44		x	X	Х
DL11-55		x	X	х
DL12-40		X	Х	Х
DL12-55		x	X	х
TH12-55		X	X	x

DYNACARRIER®

PART NUMBER	806074	807573	807575
DESCRIPTION	5' Truss	12" Truss	15' Truss
CABLE LENGTH	60 feet	100 feet	100 feet
MAX. CAPACITY	3,000 lbs.	2,000 lbs.	2,000 lbs
MODELS			
DL-7	x	x	X
DL-9	X	X	Х
DL11-44	х	х	х
DL11-55	х	X	Х
DL12-40	x	x	х
DL12-55	X	X	Х
TH12-55	х	X	X

NOTE: REQUIRES AUXILARY HYDRAULIC BOOM LINES





AUGER DRIVE



NOTE: REQUIRES AUXILARY HYDRAULIC BOOM LINES

- HYDRAULIC-POWERED AUGER WITH 2 9/16" ROUND SHAFT
- OPTIONS INCLUDE 50" LONG 9", 12" AND 18" DIAMETER BITS OR 14" LONG EXTENSION



COMPATIBILITY

DYNAT TACH®

PART NUMBER	806548	806547
MODELS		
RS6-34	х	
RS6-42		х
TH6-42		х
RS8-42		Х
TH8-42		Х
RS8-44		Х
RS10-44		Х
RS10-55		Х
TH10-55		Х
RS12-42	Circles .	Х
TH12-42		Х
DL-7		Х
DL-9		Х
DL11-44		Х
DL11-55		Х
DL12-40		Х
DL12-55		х
TH12-55		Х



DYNACARRIER®

PART NUMBER	806435
MODELS	
DL-7	x
DL-9	Х
DL11-44	Х
DL11-55	Х
DL12-40	х
DL12-55	Х
TH12-55	х



WORK PLATFORM-STANDARD

TECHNICAL INFORMATION

- REQUIRES PWP SYSTEM FOR USE
- MOUNTS ON STANDARD FORK CARRIAGE WITH LOCKING PINS TO SECURE PLACEMENT
- FEATURES SWING GATES ON BOTH SIDES
- RAILINGS CAN BE REMOVED FOR EASE OF TRANSPORT
- CONFORMS TO NEW ANSI B56.6 2017 STANDARD
- 4' WIDE AND 9.5' LONG



COMPATIBILITY

FORK MOUNTED

PART NUMBER	820147
MODELS	
RS6-34	Х
RS6-42	Х
TH6-42	Х
RS8-42	Х
TH8-42	х
RS8-44	Х
RS10-44	Х
RS10-55	Х
TH10-55	Х
RS12-42	Х
TH12-42	Х
DL-7	Х
DL-9	Х
DL11-44	Х
DL11-55	Х
DL12-40	Х
DL12-55	Х
TH12-55	х





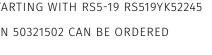
TELESCOPIC HANDLER ATTACHMENT GUIDE **LIFTING SHACKLE**



TELESCOPIC HANDLER ATTACHMENT GUIDE PIPE GRAPPLE



- A SECURE LIFTING POINT FOR MOVING SUSPENDED LOADS
- LIFT SHACKLE MAY BE USED WITH OR WITHOUT ATTACHMENTS MOUNTED
- LIFT SHACKLE HAS SAME CAPACITY LOAD CHART AS STANDARD FORK ATTACHMENT FOR SPECIFIED MACHINE
- LIFT SHACKLE IS STANDARD EQUIPMENT STARTING WITH RS5-19 RS519YK52245
- FOR EARLIER MODELS, FIELD UPDATE KIT PN 50321502 CAN BE ORDERED





TECHNICAL INFORMATION

- FIXED FORKS WITH TWIN ARM HYDRAULIC-POWERED HOLD DOWNS
- FORKS ARE 60" X 2.25" X 6"
- MAXIMUM CAPACITY 10,000 LBS.
- DESIGNED FOR USE WITH PIPE UP TO 20" DIAMETER
- MAXIMUM OPENING FOR HYDRAULIC HOLD DOWNS IS 90 DEGREES









NOTE: REQUIRES AUXILARY HYDRAULIC BOOM LINES

COMPATIBILITY

DYNAT TACH [®]

DINALIAGN	
DESCRIPTION	Lift Shackle
MODELS	
RS5-19	х
RS6-34	Х



DYNACARRIER

JINAUAKKILK		
PART NUMBER	50860112	
DESCRIPTION	96" wide	
MODELS		
RS12-42	Х	
TH12-42	Х	
DL12-40	х	
	•	





IFTING HOOK



UNIVERSAL SKID STEER MOUNT



TECHNICAL INFORMATION

- A SECURE LIFTING POINT FOR MOVING SUSPENDED LOADS
- LIFT HOOK MAY BE USED WITH OR WITHOUT ATTACHMENTS MOUNTED
- · LIFT HOOK HAS SAME CAPACITY LOAD CHART AS STANDARD FORK ATTACHMENT FOR THE RESPECTIVE MACHINE
- INCLUDES SPRING CLOSING LATCH





COMPATIBILITY

DYNATTACH®

PART NUMBER	50860110	50860105
MODELS		
RS6-42	х	
TH6-42	Х	
RS8-42	х	
TH8-42	х	
RS8-44	х	
RS10-44	Х	
RS10-55		X
TH10-55		Х
RS12-42	Х	
TH12-42	Х	
DL-7		х
DL-9		Х
DL11-44		X
DL11-55		Х
DL12-40		Х
DL12-55		Х
TH12-55		x

DYNACARRIER®

PART NUMBER	50860105
MODELS	
DL-7	х
DL-9	х
DL11-44	х
DL11-55	х
DL12-40	х
DL12-55	Х
TH12-55	x



TECHNICAL INFORMATION

- MOUNTS TO DYNATTACH® AND PROVIDES A SECURE ATTACHMENT POINT FOR MOUNTING UNIVERSAL SKID STEER ATTACHMENT
- THIS ATTACHMENT IS NOT DESIGNED FOR USE WITH SKID STEER ATTACHMENTS WHICH WILL PLACE EXCESSIVE LOADS ON THE MACHINE OR COUPLERS, SUCH AS GROUND OR PILE ENGAGEMENT. IT IS NOT DESIGNED FOR USE WITH ATTACHMENTS WITH REQUIRE HIGH AND/OR CON-TINUOUS AUXILIARY HYDRAULIC FLOW.
- THE WEIGHT OF THE SKID STEER ATTACHMENT USED WITH THE ADAPTER MOUNT IS ALSO RESTRICTED TO BELOW 1,000 LBS. (453 KG)





COMPATIBILITY

DYNATTACH®

PART NUMBER	50860218
DESCRIPTION	Skid Steer Adapter
MODELS	
RS5-19	х





BLOCK FORKS

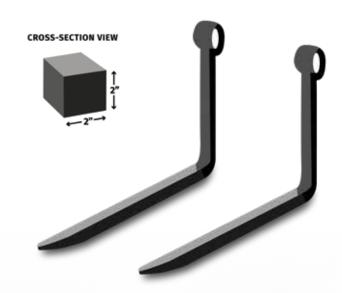


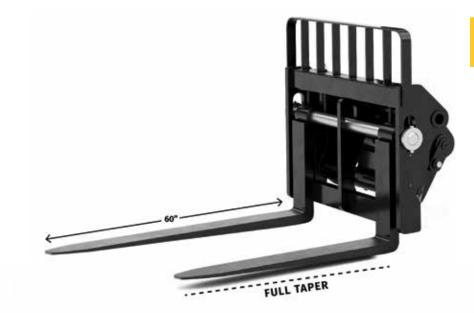
LUMBER FORKS



TECHNICAL INFORMATION

- 2" x 2" square forks
- Available in 48" long only
- 2" pin for smaller machines
- 2 1/2" pin for 12,000+ lbs. machines





TECHNICAL INFORMATION

- Forks with larger width and full taper
- Available in 60" long only
- 2" pin for smaller machines
- 2 1/2" pin for 12,000+ lbs. machines

COMPATIBILITY

PART NUMBER	804602	820428	
DESCRIPTION	Set of 2	Set of 2	
SHAFT SIZE	2" Wide	2.5" Wide	
MODELS			
RS6-34	х		
RS6-42	х		
TH6-42	х		
RS8-42	х		
TH8-42	х		
RS8-44	х		
RS10-44	х		
RS10-55	Х		
TH10-55	х		
RS12-42		Х	
TH12-42		Х	
DL12-55		Х	
TH12-55		х	

COMPATIBILITY

PART NUMBER	804485	820468	
SHAFT SIZE	2" Wide	2.5" Wide	
MODELS			
RS6-34	х		
RS6-42	х		
TH6-42	х		
RS8-42	х		
TH8-42	х		
RS8-44	х		
RS10-44	х		
RS10-55	х		
TH10-55	х		
RS12-42		Х	
TH12-42		Х	
DL12-55		Х	
TH12-55		х	







PALLET FORKS

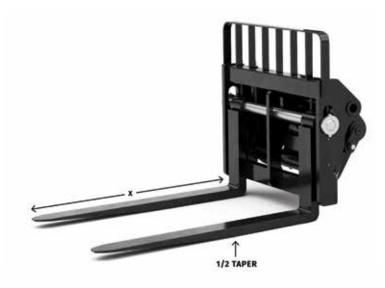


FORK-MOUNTED TRASH BIN



TECHNICAL INFORMATION

- 2" and 2 1/2" forks with 1/2 taper
- Available in 42", 48", 60" and 72" long



COMPATIBILITY

2" WIDE FORKS

PART NUMBER	820024	50841750	804401	860703	847282	820363	847283	808453
x	42"	42"	48"	48"	48"	60"	60°	72°
SHAFT SIZE	2" Wide	2" Wide	2" Wide	2" Wide	2" Wide	2" Wide	2" Wide	2" Wide
MODELS								
RS5-19	×		X	X		x		
RS6-34	X		X	x	×	X	×	X
RS6-42	×		x	X	x		×	X
TH6-42	X		X	X	x		×	X
RS8-42	×		x	x	x		×	X
TH8-42	X		х	Х	x		×	Х
RS8-44	×		x	×	x		×	X
RS9-50		х			x		×	X
RS10-44					х		×	х
RS10-55					х		×	X
TH10-55					×		×	X
RS12-42					x		×	X
TH12-42					х		×	х
DL12-55					×		×	х
TH12-55					x		×	x

2 1/2" WIDE FORKS

PART NUMBER	807362	805333	820469	807363	807364
x	48"	48"	48"	60"	72"
SHAFT SIZE	2.5" Wide				
MODELS					
RSS-19					
RS6-34		X			
RS6-42		×			
TH6-42		X			
RS8-42		x			
TH8-42		×			
RS8-44		x			
RS9-50		X			
RS10-44		×			
RS10-55		X			
TH10-55		×			
RS12-42	X		x	x	Х
TH12-42	X		x	x	х
DL12-55	X		x	x	х
TH12-55	X		X	x	X



TECHNICAL INFORMATION

- 5,000lbs (2268kg) capacity
- Interior size of 5yd³ (3.8m³), overall dimensions of 4' x 5' x 7' (1.2m x 1.5m x 2.1m)
- Open front for easy accessiblity to load and unload material
- Mounts to any RS or TH unit with Pallet or Lumber Forks
- Secure mounting with two locking pins and secondary system with chain behind fork carriage frame





COMPATIBILITY

PART NUMBER	50842169
FORK TYPE	Pallet or Lumber
MODELS	
RS6-34	х
TH6-42	х
TH8-42	х
TH10-55	Х
TH12-42	х
TH12-55	х





GEHL.COM



Manitou Equipment America, LLC





One GEHL Way



West Bend, WI, USA 53095

P: (262) 334-9461



F: (262) 338-7517

Manitou Group reminds users to read and understand the operator's manual before operating any equipment. Also, make sure all safety devices and shields are in place and functioning properly. Manitou Group reserves the right to add improvements or make changes in specifications at any time without notice or obligation.

© 2023 Manitou Equipment America, LLC. All registered and unregistered marks are owned by Manitou Equipment America, LLC or its affiliates. All rights reserved.

® denotes registration in the United States. Trademarks may or may not be registered in other countries.